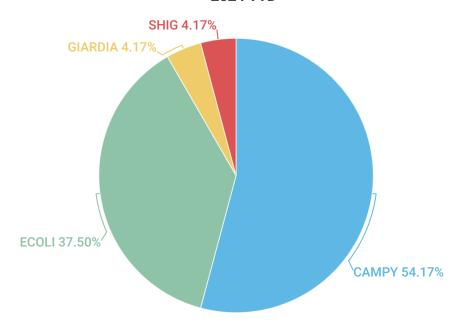


# **Quarter 2 - Total Confirmed & Probable Cases April to June**

## ENTERIC/GASTROINTESTINAL

Disease	Abbreviation	2023	Q1	Q2	Q3	Q4	2024 YTD
Campylobacteriosis	CAMPY	17	6	7			13
Cryptosporidiosis	CRYPTO	8	0	0			0
E. coli (All Types)	ECOLI	20	6	3			9
Giardiasis	GIARDIA	8	0	1			1
Salmonellosis	SALMON	9	0	0			0
Shigellosis	SHIG	0	0	1			1

#### 2024 YTD







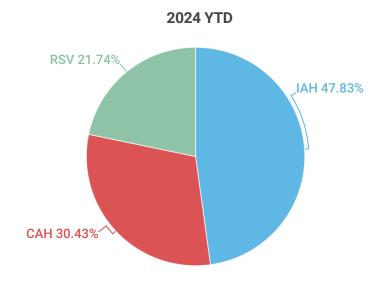
# **Quarter 2 - Total Confirmed & Probable Cases April to June**

### RESPIRATORY

Disease	Abbreviation	2023	Q1	Q2	Q3	Q4	2024 YTD
Coronavirus-Associated Hospitalizations	CAH	31	18	3			21
Influenza-Associated Hospitalizations	IAH	7	28	5			33
Parapertussis	PARA	1	0	0			0
Pertussis	PERT	1	0	0			0
Respiratory Syncytial Virus (RSV)- Associated Hospitalizations	RSV	5	13	2			15
Tuberculosis (Active Disease)	ТВ	1	0	0			0

<sup>\*</sup>As of November 1, 2023, Coronavirus-associated hospitalizations and RSV-associated hospitalizations are now reportable conditions in Wisconsin.

<sup>\*\*</sup>As of November 1, 2023, Coronavirus is no longer a reportable condition in Wisconsin.





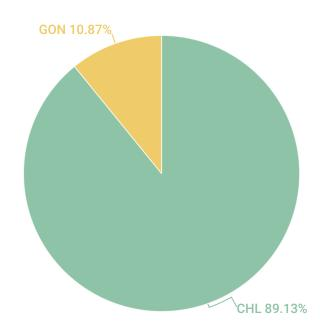


# **Quarter 2 - Total Confirmed & Probable Cases April to June**

## SEXUALLY TRANSMITTED

Disease	Abbreviation	2023	Q1	Q2	Q3	Q4	2024 YTD
Chlamydia	CHL	64	17	24			41
Gonorrhea	GON	4	3	2			5
Syphilis (All Stages)	SYPH	4	0	0			0

#### 2024 YTD





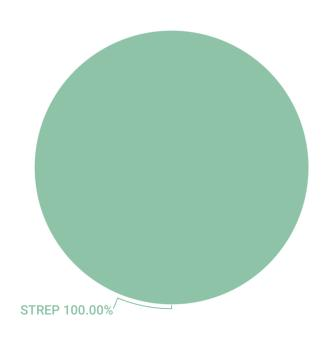


# **Quarter 2 - Total Confirmed & Probable Cases April to June**

## VACCINE PREVENTABLE

Disease	Abbreviation	2023	Q1	Q2	Q3	Q4	2024 YTD
Pertussis (Whooping Cough)	STREP	1	0	0			0
Streptococcus Pneumoniae	PERT	5	1	2			3
Haemophilus Influenzae	HIB	1	0	0			0

#### 2024 YTD



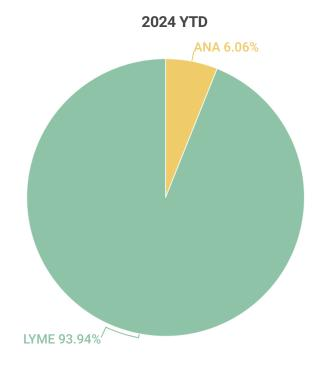




### Quarter 2 - Total Confirmed & Probable Cases April to June

## VECTORBORNE

Disease	Abbreviation	2023	Q1	Q2	Q3	Q4	2024 YTD
Anaplasmosis	ANA	0	0	2			2
Babesiosis	BAB	3	0	0			0
Lyme Disease (All Types)	LYME	25	4	27			31

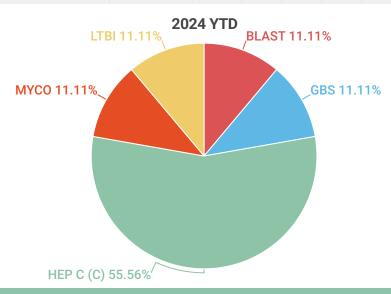




### Quarter 2 - Total Confirmed & Probable Cases April to June

## OTHER/ADDITIONAL

Disease	Abbreviation	2023	Q1	Q2	Q3	Q4	2024 YTD
Blastomycosis	BLAS	1	1	0			1
Carbon Monoxide Poisoning	CMP	2	0	0			0
Group A Streptococcal Disease	GAS	5	0	0			0
Group B Streptococcal Disease	GBS	11	1	0			1
Hemolytic Uremic Syndrome	HUS	1	0	0			0
Hepatitis C (Acute)	HEP C (A)	1	0	0			0
Hepatitis C (Chronic)	HEP C (C)	9	1	4			5
Mycobacterial Disease (Non- Tuberculosis)	МҮСО	1	0	1			1
Tuberculosis, Latent Infection (LTBI)	LTBI	4	0	1			1
Tularemia	TUL	1	0	0			0







# **Quarter 2 - Total Confirmed & Probable Cases April to June**

### OUTBREAKS

Outbreaks*	YTD#
Coronavirus (COVID-19)	3
Influenza	2
Acute Gastroenteritis/Norovirus	3
RSV	2

### DISCLAIMERS

This report contains a selection of reportable conditions with inclusion based on public health significance and frequency of occurrence. The case counts reflect confirmed and probable cases, for all process statuses. These numbers are not final, and are subject to change as confirmatory testing and case follow-up are completed. Case counts should not be considered final and are subject to change. In addition, case counts reflect only what is reported to Clark County Health Department.

If an individual with an open communicable disease case moves while their case it still active, their case will be counted towards the county of current residence. Example: If Clark County follows up on a Tuberculosis case for 6 months, but then the case moves to Taylor County for the remaining 6 months of treatment, the Tuberculosis case count will be reflected in Taylor County's case counts, not Clark County.

\*Outbreak numbers reflect only what is reported to CCHD. Outbreak definitions vary based on the type of disease and setting of the outbreak.

### **Disease Reporting**

View reporting requirements for categories I-III diseases and other conditions.

https://dhs.wisconsin.gov/disease/reporting.htm

